

■ Features

- Installed MEMS grating
- Realize high speed and broad wavelength sweeping
- Built-in collimation lens
- Broadband QCL based on DAU structure

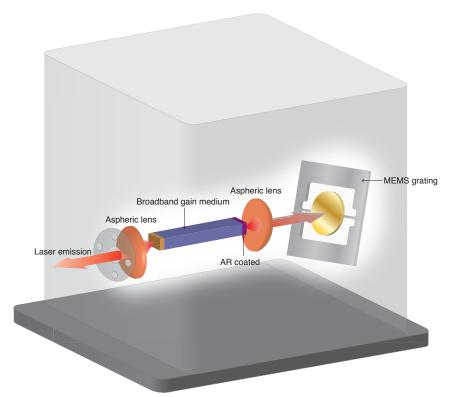




■Outline

It is a pulse quantum cascade laser that realized broadly wavelength sweeping by external cavity configuration. It can carry out the measurement of mid-infrared spectrum remotely, contactless and with high throughput. This product offers new value to the mid-infrared spectroscopy, which was traditionally carried out with FT-IR, by utilizing features of laser; high output and high wavelength resolution.

External cavity



The Products must not be brought into the United States of America. Hamamatsu will not assume any responsibility in the unlikely event that it is incorporated into your products and brought into the United States of America.

Characteristics

Unless otherwise specified, the repetition rate of the MEMS operation signals F(mems)=1. 8 kHz, The repetition frequency F(qcl) of the QCL operation signal is 180 kHz, and the QCL operation temperature Top(qcl) is 20 °C.

Characteristic	Condition Min. Typ.		Тур.	Max.	Unit
Wavenumber sweep frequency	External control *1 (MEMS operation signal) — 1.8 *2		1	kHz	
Pulsed output power	MEMS stop	MEMS stop 200 600		900	mW
Optical pulse width	Fixed before shipment from the factory	80	100	120	ns
Optical pulse repetition frequency	External control *1 (QCL operation signal)	ı	180 *3	1	kHz
Spectrum linewidth *4	MEMS stop	1	2.0	3.0	cm ⁻¹
Beam diameter *5	Distance *6 800 mm ± 20 mm	3 5		7	mm
Deam diameter	MEMS stop	3	5	,	mm
Beam divergency *7	Distance *6 800 mm ± 20 mm			5	mrad
Beam divergency	MEMS stop	Ι	_	3	IIIIau
Polarization	Vertical to the bottom				
Center wavenumber	Calculated from wavenumber sweep width	1020	1075	1140	cm ⁻¹
Wavenumber sweep width	Pulsed output power > 10 mW	180	200	_	cm ⁻¹

^{*1:} Controlled by a signal source such as a separate function generator.

Recommended operating conditions

Characteristic		Symbol	Value	Unit
Power input	Voltage	Vin	DC24	V
	Current	lin	0.05	Α
	Waveform	_	Positive pulse square wave *2	_
QCL	Repetition frequency	F _(qcl)	180	kHz
operation signal *1	Signalling voltage	V _{pk(qcl)}	4.0 *3	V _{pk} *3
	Duty ratio	DR	1.8	%
MEMS	Waveform	_	Sine wave	_
operation signals *4	Repetition frequency	F _(mems)	1.8	kHz
operation signals	Signalling voltage	V _{pp(mems)}	4.0	V _{pp}
Peltier current *5		Ic	±1.6	Α
Peltier voltage *5		Vc	±2.2	V
QCL operation temperature *5		T _{op(qcl)}	+20	°C

^{*1:} External control. A signal source such as a separate function generator is needed.
*3: Vpk: Pulse stop voltage value when the pulse base voltage is set to 0 V. *2: Positive pulse with a pulse base voltage of 0 V.

■General specifications

Characteristic	Value	Unit
Operation temperature (ambient)	+10 to +40	°C
Storage temperature (ambient)	+5 to +55	°C
Relative operation humidity (ambient)	30 to +60 *1	%
Relative storage humidity (ambient)	20 to +60 *1	%
Startup time	5 or less	Second
Place of use	Indoor place	_
Operation altitude	2000 or less	m
Dimensions (W × H × D) *2	82 × 88 × 112	mm
Weight	1.2	kg

^{*1:} No condensation *2: Excluding projections

^{*3:} F_(qcl): Repetition frequency and rise edge of the QCL operation signal.

^{*6:} Distance from the outgoing window *7: Half angle

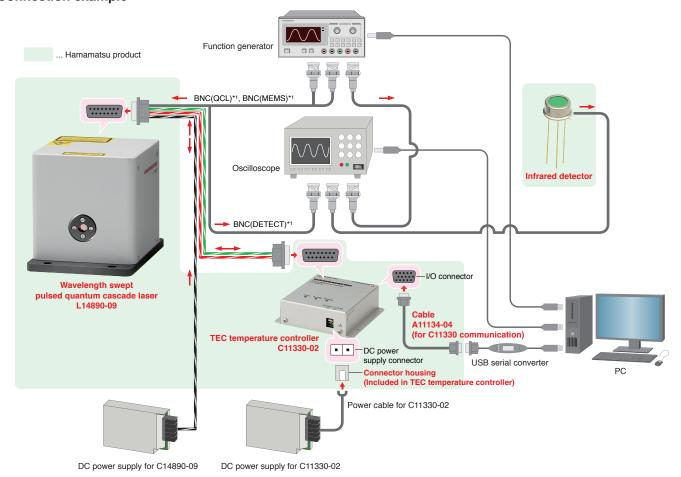
^{*2:} F_(mems): Repetition frequency of the MEMS operation signal. *4: Full width at half maximum of the spectrum. *5: 1/e²

^{*4:} External control. A signal source such as a separate function generator that is different from *1 is needed.

^{*5:} External control. Operation temperature of the laser element (QCL) controlled by a separate peltier controller.

■Configuration

Connection example



- *1: The name printed on the power cable attached to the product. Refer to "Power connector specifications" on page 4 for the functions.
- * The cable connected to the power connector is attached with the product. The cables connected to the DC power supply and the TEC temperature controller have to be manupulated by the user.
- * This configuration is recommended for working the sample software properly. Refer to the table of the required equipment for the model number of the recommended equipment.

Accessories included product

Content	Quantity
Power cable (2 m)	1
Sample software (CD-R)	1
Instruction manual	1

Necessary items for normal operation excluded product

Equipment	Manufacturer	Type No.
2-ch function generator	NF Corporation	WF1974
Oscilloscope	Keysight Technologies	DSOX2024A
DC Power supply	TDK lambda	HWS30A-24/A
TEC temperature controller	Hamamatsu Photonics K.K.	C11330-02 *1*2
PC	_	Windows 10 (64-bit) USB 2.0

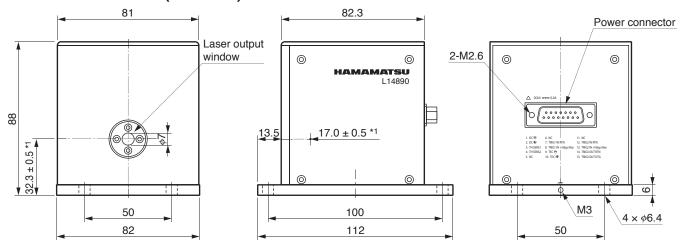
^{*1:} A PC and an external DC power supply (24 V) are needed to control.

Thermistor

Characteristic	Symbol	Condition	Value	Unit
R25 resistance	R ₂₅	25 °C	10 ± 2.5 %	kΩ
Beta value	В	0 °C / 100 °C	3450	K

^{*2:} Recommended DC Power Supply: TDK lambda HWS50A-24/A

Dimensional outline (unit: mm)



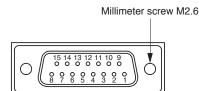
*1: Emitter

* Tolerance: ±0.3 mm unless specified

LHJ3F0043-27_A

■Power connector specifications

●15-pin D-sub connector (male)



Power connector			Power cable	
Pin No.	Symbol	Function	Wire color/name	
1	24 V (-)	External power input	Black	
2	24 V (+)	External power input	Black/White	
3	Thermistor A	Temperature sensor output	Red	
4	Thermistor B	Temperature sensor output	Red/White	
5	N.C.	_	_	
6	N.C.	_	_	
7	QCL trig (-)	QCL operation signal input (Rtn)	BNC (QCL)	
8	QCL trig (+)	QCL operation signal input (Sig)		
9	Peltier (-)	Peltier power input *1	Green	
10	Peltier (+)	Peltier power input *1	Green/White	
11	N.C.	_	_	
12	MEMS (-)	MEMS operation signal input(Rtn)	BNC (MEMS)	
13	MEMS (+)	MEMS operation signal input (Sig)		
14	DETECT (-)	MEMS detection signal input (Rtn)	BNC (DETECT)	
15	DETECT (+)	MEMS detection signal input (Sig)		

^{*1:} The forward direction shows the cooling mode.

CLASS 3B LASER

Invisible Laser Radiation: Avoid Exposure to Beam

The Laser emits invisible laser radiation.

The instrument which used the LASER, operated under ordinary conditions, is classified as Class 3B according to the laser product classification code IEC 60825-1. See IEC 60825-1 for more details and safety operation concerning the above countermeasures.



HAMAMATSU PHOTONICS K.K. www.hamamatsu.com

HAMAMATSU PHOTONICS K.K., Laser Promotion Division, Business Promotion G.

1-8-3, Shinmiyakoda, Kita-ku, Hamamatsu City, Shizuoka, 431-2103, Japan, Telephone: (81)53-484-1301, Fax: (81)53-484-1302, E-mail: sales-laser@lpd.hpk.co.jp

1-8-3, Shinmiyakoda, Kita-ku, Hamamatsu City, Shizuoka, 431-2103, Japan, Telephone: (81)53-484-1301, Fax: (81)53-484-1302, E-mail: sales-laser@lpd.hpk
U.S.A.: Hamamatsu Corporation: 360 Foothill Road, Bridgewater, NJ 08807, U.S.A., Telephone: (1)908-231-0960, Fax: (1)908-231-1218 E-mail: usa@hamamatsu.com
Germany: Hamamatsu Photonics Deutschland GmbH:. Arzbergerstr. 10, D-82211 Herrsching am Ammersee, Germany, Telephone: (49)8152-375-0, Fax: (49)8152-265-8 E-mail: info@hamamatsu.de
France: Hamamatsu Photonics France S.A.R.L.: 19, Rue du Saule Trapu, Parc du Moulin de Massy, 91882 Massy Cedex, France, Telephone: (33)1 69 53 71 00, Fax: (33)1 69 53 71 10 E-mail: info@hamamatsu.fr
United Kingdom: Hamamatsu Photonics UK Limited: 2 Howard Court, 10 Tewin Road, Welwyn Garden City, Hertfordshire ALT 18W, U.K. Telephone: (44)1707-29488, Fax: (44)1707-325777 E-mail: info@hamamatsu.co.uk
North Europe: Hamamatsu Photonics Norden AB: Torshamnsgatan 35 16440 Kista, Sweden, Telephone: (46)8-509 031 00, Fax: (46)8-509 031 01 E-mail: info@hamamatsu.se
Italy: Hamamatsu Photonics Italia S.r.l.: Strada della Moia, 1 int. 6, 20020 Arese (Milano), Italy, Telephone: (39)02-93 58 17 31, Fax: (39)02-93 58 17 41 E-mail: info@hamamatsu.com.cn
China: Hamamatsu Photonics (China) Co., Ltd.: 1201 Tower B, Jaming Center, 27 Dongsanhuna Bellu, Chaoyang District, 100020 Beliging, P.R.China, Telephone: (886)3-659-0080, Fax: (886)3-659-0081 E-mail: info@hamamatsu.com.cn
Talwan: Hamamatsu Photonics Taiwan Co., Ltd.: 8F-3, No.158, Section2, Gongdao 5th Road, East District, Hsinchu, 300, Taiwan R.O.C. Telephone: (886)3-659-0080, Fax: (886)3-659-0081 E-mail: info@hamamatsu.com.cn

Cat. No. LQCL3

MAY. 2019 IP

The cable connected to the power connector is attached with the product. The cables connected to the DC power supply and the TEC temperature controller have to be manupulated by the user.

^{*} AnticrossDAU is registered trademark of Hamamatsu Photonics K.K in EU.